A Molecular Inventory of the Orion Hot Core in Mid-Infrared with SOFIA/EXES

Sarah Nickerson¹, Naseem Rangwala¹, Curtis DeWitt¹, Sean Colgan¹, Tim Lee¹, Xinchuan Huang¹, Eric Herbst², Kinsuk Achharya³, and Lou Allamandola¹

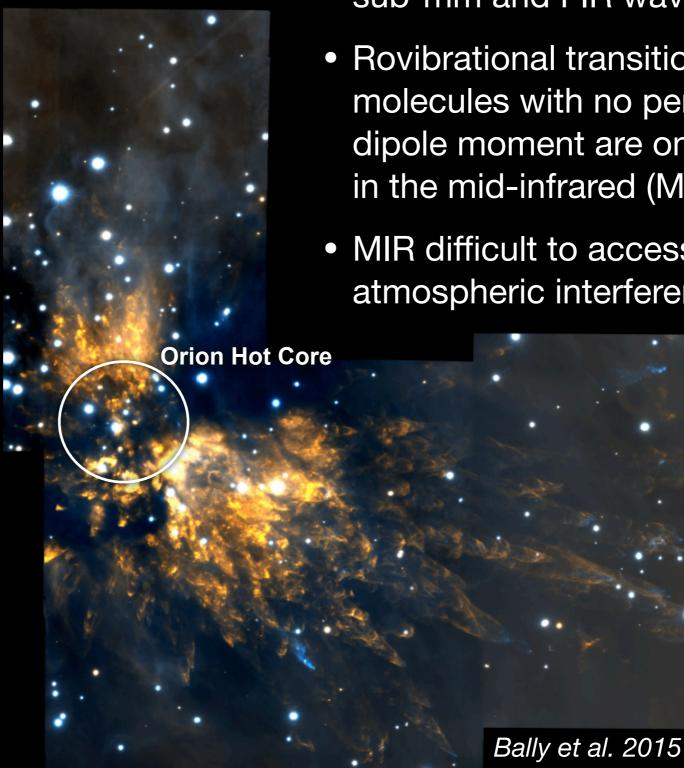
¹NASA Ames Research Center, ²University of Virginia, ³Physical Research Laboratory



Sarah Nickerson — Hot Core Molecules in MIR — nickerson@baeri.org

Hot Cores

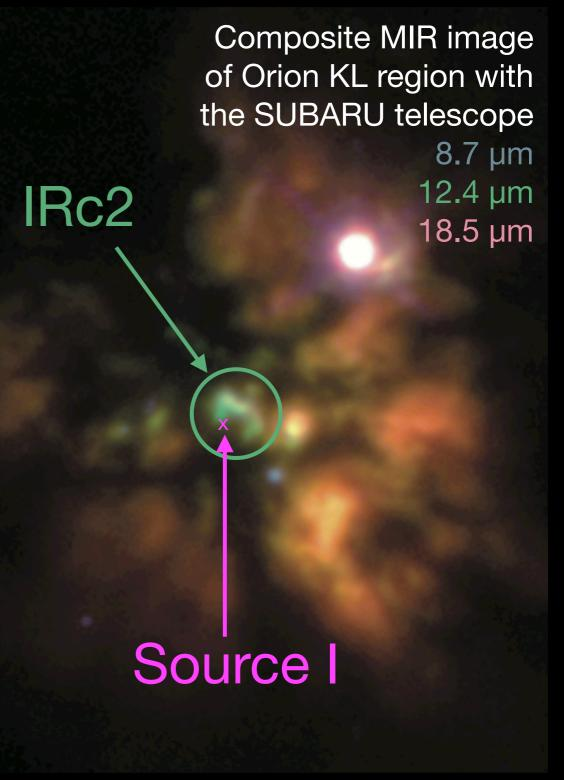
- Warm, dense regions near young, high mass protostars
- Stellar radiation evaporates ice on dust grains in molecular clouds
- Chemically rich reservoirs of complex and prebiotic molecules
- Become the \bullet building blocks of planetary systems, such as our own Solar System

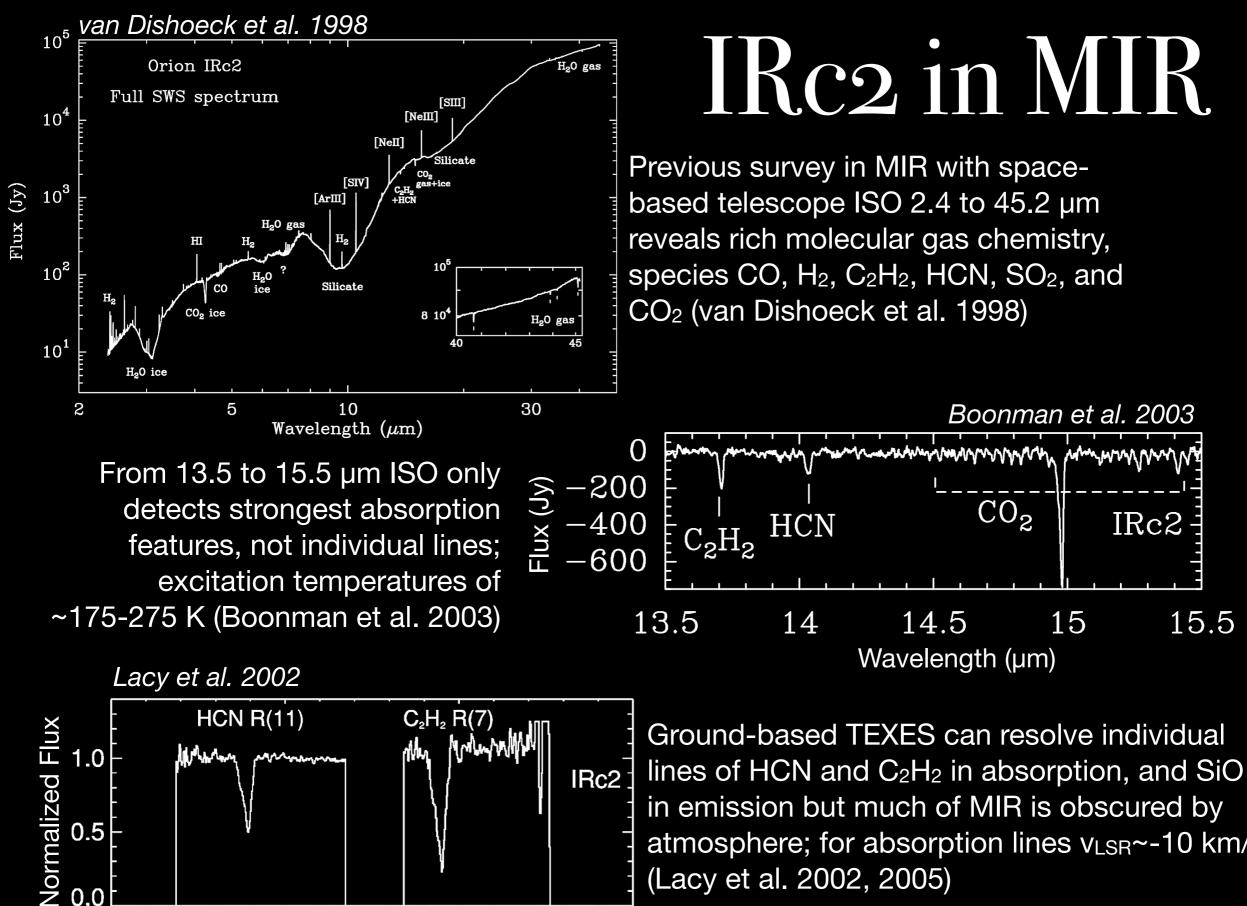


- Previous high spectral resolution surveys have been limited to radio, sub-mm and FIR wavelength
- Rovibrational transitions and molecules with no permanent dipole moment are only accessible in the mid-infrared (MIR)
- MIR difficult to access because of atmospheric interference

The Orion Hot Core: IRc2

- The Orion Kleinmann-Low Nebula (Orion-KL, Kleinmann & Low 1967) is the best studied massive star formation region
- Also nearest at 388 ± 5 pc (Kounkel et al. 2017)
- This eponymous hot core peaks in infrared at IRc2, discovered via NH₃ emission (Ho et al. 1979)
- Atypical for a hot core, externally heated cavity (e.g. Shuping et al. 2004, Zapata et al. 2011)
- Possibly heated by embedded radio source I which has no IR component





748.5

in emission but much of MIR is obscured by atmosphere; for absorption lines v_{LSR}~-10 km/s (Lacy et al. 2002, 2005)

> Note: ambient cloud velocity v_{LSR}~9 km/s (Genzel & Stutzki 1989)

Sarah Nickerson – Hot Core Molecules in MIR – nickerson@baeri.org


Wavenumber (cm⁻¹)

0.5

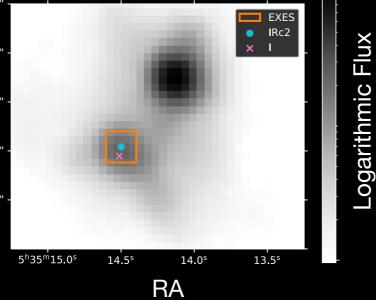
0.0

747.0

SOFIA/EXES

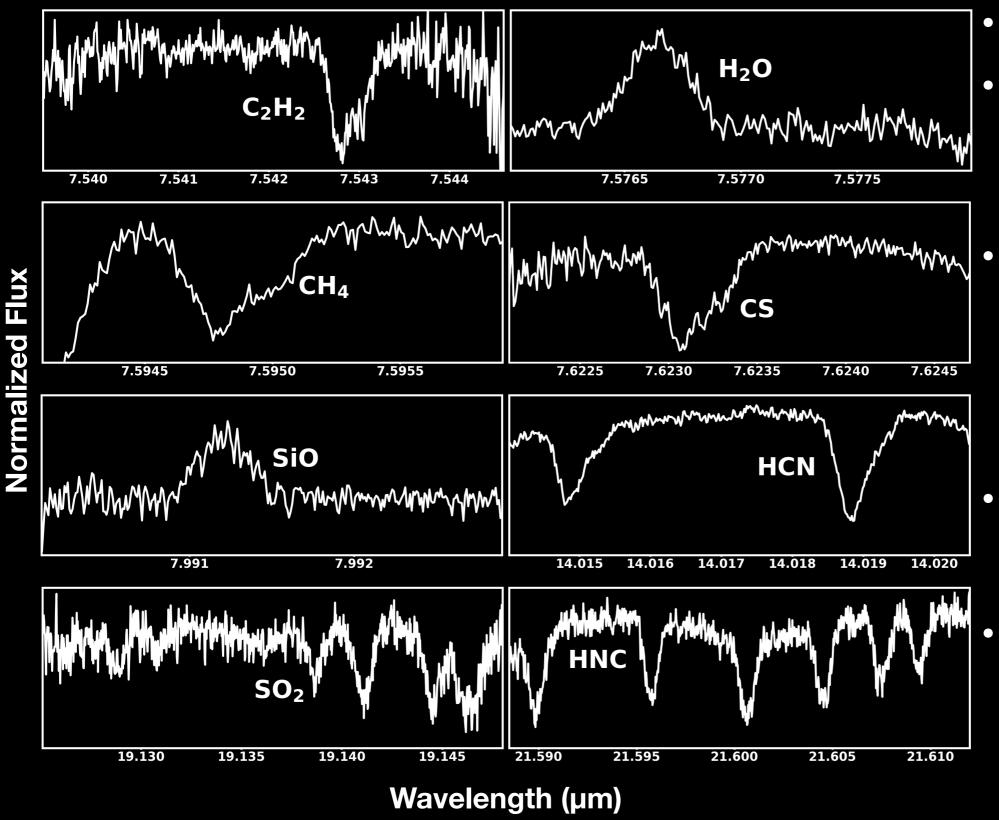






- Stratospheric Observatory for Infrared Astronomy (SOFIA) has high spectral capability in IR
- Flies above most of the water vapour in the Earth's atmosphere ~40,000 ft
- EXES: Echelle spectrometer, 5– 28 µm, resolution 10³-10⁵ configuration dependent
- Sister spectrograph to TEXES
- Currently only spectrograph with high enough resolution to identify individual molecules over the whole MIR
- We conduct an unbiased, MIR line survey at high resolution (R ~ 60,000) from 7.2 to 25 µm of Orion IRc2 with SOFIA/EXES

EXES IRc2 Spectra



- Over 350 unique lines
- Species identified so far: HCN, HNC, C₂H₂, H₂O, CH₄, SO₂, SiO and CS
- Some species exhibit double Gaussians pointing to two velocity components: C₂H₂, HCN, CH₄, and CS
- Main absorption velocity component ~-7 km/s
- Secondary component not well resolved, requires further analysis

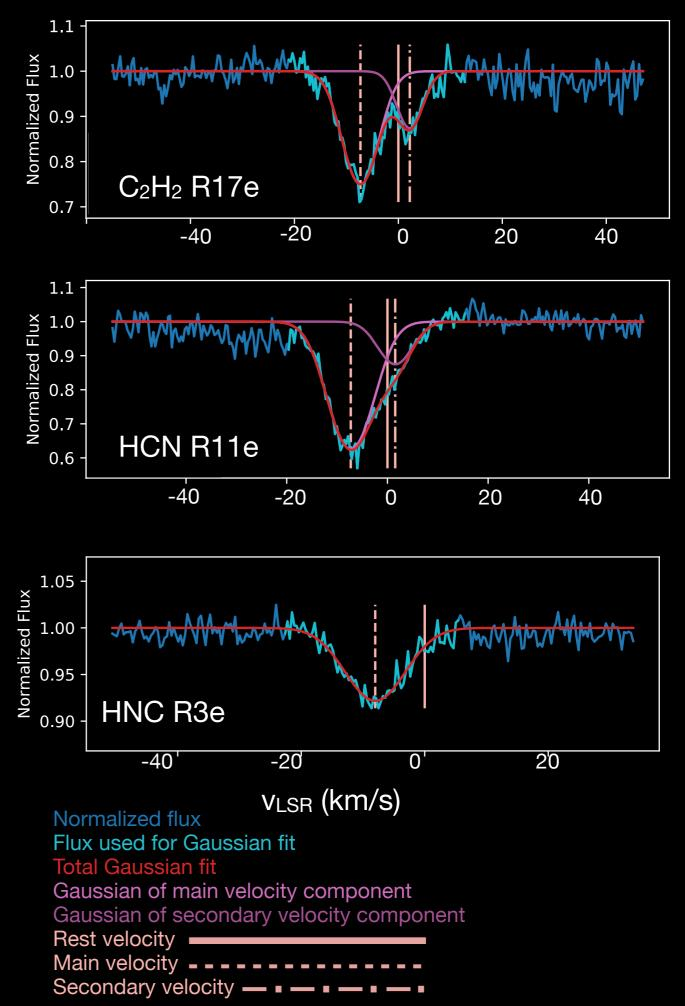
Analysis Recipe

- 1. Identify line of interest with databases HITRAN (Gordon et al. 2017) and GEISA (Jacquinet-Husson et al. 2015)
- 2. Normalize the baseline around line and atmospheric flux to 1
- 3. Divide out atmospheric flux
- 4. Fit line to a Gaussian, or two if second velocity component
- 5. Integrate under Gaussian for column density
- 6. Assuming local thermodynamic equilibrium, can fit to Boltzmann's equation to obtain overall column density and excitation temperature of species:

$$\ln \frac{N_j}{g_j} = \ln \frac{N}{Q_R(T_{\text{ex}})} - \frac{E_l}{kT_{\text{ex}}}$$

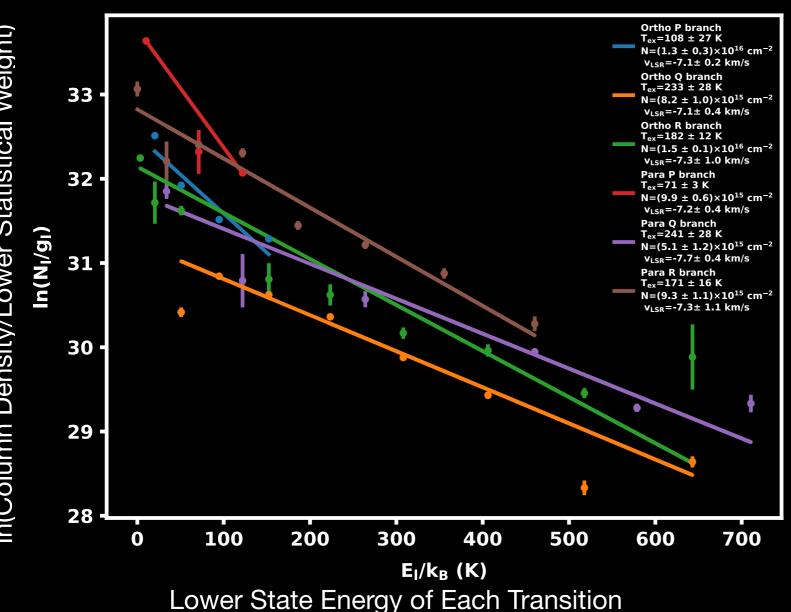
N_j: transition column density g_j: transition lower statistical weight N: total column density

 T_{ex} : excitation temperature $Q_R(T_{ex})$: partition function E_l : energy of transition k: Boltzmann constant



C_2H_2 : Ground state to V_5

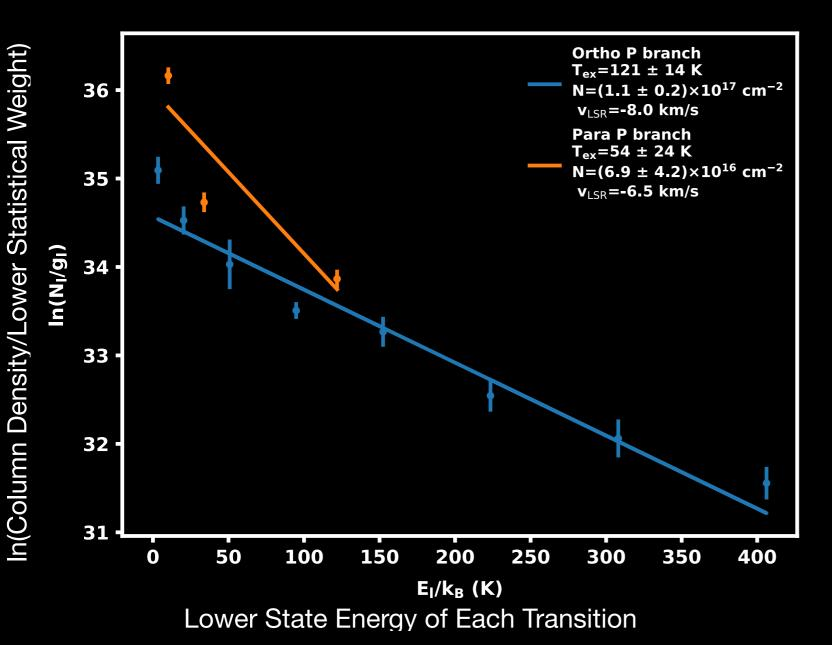
Observed in the wavenumber range 705 to 776 cm⁻¹



- Analyzing main velocity component only
- Find ortho and para transitions for P, Q, and R branches $(J \rightarrow J-1,$ $J \rightarrow J$, and $J \rightarrow J+1$ respectively)
- Not so many P branch lines
- P branch ~ 89.5 K, 1.2x10¹⁶ cm⁻²
- R branch ~ 176 K, 1.2x10¹⁶ cm⁻²
- Q branch ~ 237 K, 6.7x10¹⁵ cm⁻²
- Different branches tracing different temperatures of gas
- Average v_{LSR} -7.3 km/s

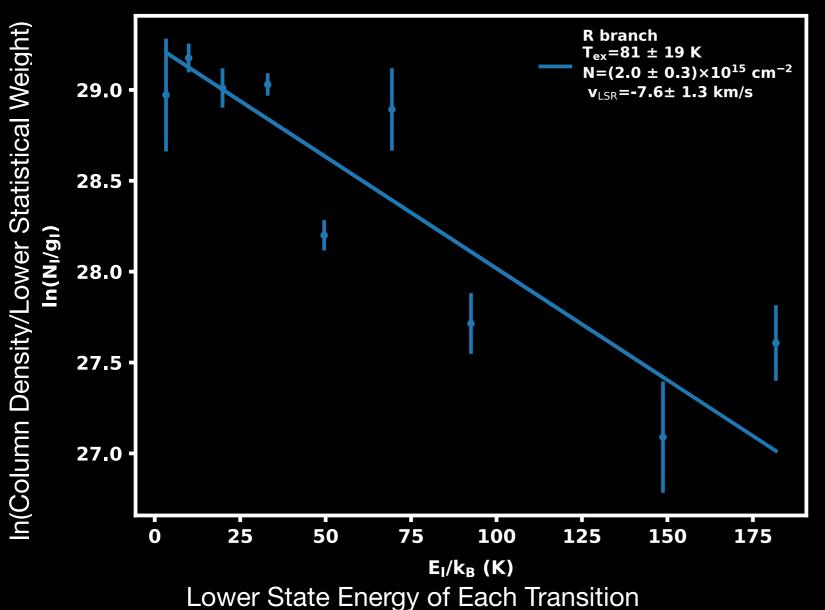
C₂H₂: Ground state to $\nu_4 + \nu_5$

Observed in the wavenumber range 1293 to 1326 cm⁻¹



- Also see two velocity components v_{LSR} ~-7.3 km/s
- Find ortho and para transitions for P branch
- Only see three transitions for para P branch because of atmosphere, unsure of how sensible the analysis is
- Ortho P ~121 K and 1.1x10¹⁷ cm⁻²
- Similar temperature to otho P from v₅ transition, but 10x denser

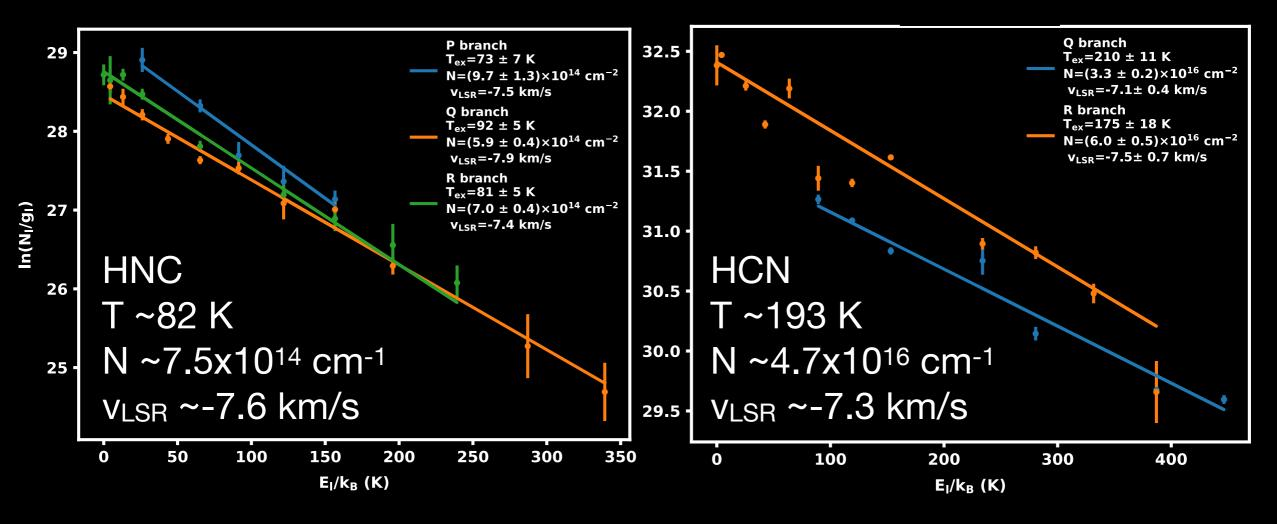
$^{I3}C_2H_2$



- Similarly to C₂H₂, see two velocity components for cleanest lines; only analyze main one here
- Lines have lower signal to noise than C₂H₂, so more inconsistent line on the Boltzmann diagram
- Only see R branch~81 K, 2x10¹⁵ cm⁻²
- Gives isotope ratio: ¹³CCH₂/ C₂H₂=0.17

HNC and HCN Comparison

- Isomers HNC and HCN trace the densest, coldest gas
- HCN/HNC nearly equal at low temperatures (Schilke et al., 1992) but HNC depletion increases with temperature (Hirota et al., 1998)
- We find HCN has two velocity components while HNC has one; compare main HCN component to HCN
- ~60 times more HCN than HNC
- HCN is ~100 K hotter than HNC



Further Thoughts

- We also see second isotope H¹³CN (the latter only has 3 three high signal to noise lines that are difficult to fit)
- HCN/HNC a chemical clock to age IRc2 with modelling of the evolution of the hot core chemistry (e.g. methods of Acharyya et al. 2018, Garrod et. al. 2008)
- HCN an important probe for inflows in star forming regions as seen in radio (Wu and Evans 2003, Sohn et al. 2007)

- Maps of HCN/HNC in Orion-KL region find that it peaks in IRc2 (~80), similar to our ratio, and then decreases to less dense regions (Schilke et al. 1992)
- Morphology of the region, such as the fingers (Bally et al. 2015), suggest shocks, as well as the presence of SO₂ and SiO
- Radio source I has strong OH, H₂O, and SiO maser emission (Johnston et al. 1989 and Genzel et al. 1981)

In future, will connect these puzzle pieces and more to our ongoing chemical survey to figure out what is going on

- With SOFIA/EXES, we are building a molecular inventory for the Orion Hot Core in MIR (7.6 to 25 µm)
- Have identified over 350 features and at least 8 species: HCN, HNC, C2H2, H2O, CH4, SO2, SiO and CS
- Quantities similar to other researchers' findings
- Work is ongoing to calculate the temperatures and physical conditions of the molecular gas
- In future, study how our results fit with models and theoretical interpretations of the hot core
- Will compare our data to other hot cores in the SOFIA archives; how does environment affect chemistry?

Conclusions

Watch this space: more results to come!



Artwork by Lynette Cook